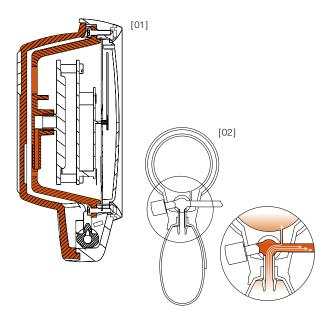
It's sure to increaseyour heartbeat.Out of pure joy.

HEINE sphygmomanometers and stethoscopes

SHOCKPROOF

Shockproof double-walled construction with unique manometer protection. [01]

The robust double-walled construction with a unique triple manometer mount gives ideal protection against shocks. Meets the requirements of european standard EN ISO 81060-1 and ANSI | AAMI | ISO 81060-1



AIR PRESSURE DISTRIBUTION SYSTEM

 Single-tube construction with air pressure distribution system [02]





HEINE GAMMA[®] G7 The model with aluminium alloy construction

and precision valve

- Shockproof
- Latex-free
- ► Unique pressure measuring system
- Pressure-proof manometer
- Micro filter. Protects valve and manometer
- ▶ Large diameter scale. 56 mm diameter black-on-white scale is easy to read
- ▶ High quality indicator. Precisely calibrated, durable and shock resistant
- Large insufflation bulb. 50 % larger bulb volume for fast inflation of the cuff
- Exclusive air-release valve. Provides fine and precise air release rate adjustment, quick deflation, and extreme durability.
- Upper housing made of aluminium alloy with a shock absorbing ring protecting indicator and glass
- Lower housing is moulded of shockproof plastic with shock absorbing, anti-slip coating
- Light alloy, adjustable spoon. For both right- or left-handed operation
- ► High quality, single-tube cuff with velcro fastener. Washable
- ▶ Ergonomic design. G7 is perfectly balanced for comfort and ease of use
- 10 year guarantee*
 - * against defects in design, materials and workmanship for a period of 10 years from the date of purchase.

GAMMA G7

complete with adult cuff, in zipper pouch	M-000.09.232
complete with child cuff, in zipper pouch	M-000.09.233
practice kit with child, adult and small adult cuff in zipper pouch	M-000.09.554
complete with adult cuff without zipper pouch, box of 10	M-000.09.560



HEINE GAMMA[®] G5 The HEINE standard sphygmomanometer



Combines all design and quality features of the GAMMA G7, except:

- Housing is moulded of shockproof plastic with shock absorbing, anti-slip coating
- Adjustable spoon (plastic). For both right or left-handed operation

5 year guarantee*

* against defects in design, materials and workmanship for a period of 5 years from the date of purchase.

GAMMA G5

complete with adult cuff without zipper pouch, box of 10	M-000.09.561
practice kit with child, adult and small adult cuff in zipper pouch	M-000.09.555
complete with child cuff, in zipper pouch	M-000.09.231
complete with adult cuff, in zipper pouch	M-000.09.230



HEINE GAMMA® GP The HEINE standard sphygmomanometer with push-button valve



Combines all design and quality features of the GAMMA G5, but with a push-button valve:

► Innovative push-button valve. Fine and precise air-release rate adjustment, ultra-fast air-release, practically wear-free. Easy to operate by both left and right-handed users

5 year guarantee*

* against defects in design, materials and workmanship for a period of 5 years from the date of purchase.

GAMMA GP

complete with adult cuff, in zipper pouch	M-000.09.242
complete with child cuff, in zipper pouch	M-000.09.243
practice kit with child, adult and small adult cuff in zipper pouch	M-000.09.556
complete with adult cuff without zipper pouch, box of 10	M-000.09.562

HEINE GAMMA® XXL LF The top-quality professional model

Since the GAMMA XXL LF is non-mercurial, it is both safe and environmentally-friendly.

- Latex-free
- > Durable polycarbonate construction. Will hold up in the busiest hospital and practice environments
- Oversized 130 mm diameter scale. Can be pivoted for clear, easy reading from any angle
- ▶ Long spiral inflation tube (3 m). For increased working distance
- ► High quality indicator. Precisely-calibrated and durable
- ▶ Precision air-release valve. Fine and precise air release
- ▶ Maintenance-free, precise and durable manometer
- Mercury-free. Environmentally friendly
- Wall, desk, rail and wheeled stand. Adjustable height ►
- 10 year guarantee* ►

*against defects in design, materials and workmanship for a period of 10 years from the date of purchase.

GAMMA XXL LF

Accessories

GAMMA XXL LF-W wall complete with adult cuff [01]	M-000.09.323
GAMMA XXL LF-S wheeled stand complete with adult cuff [02]	M-000.09.326
GAMMA XXL LF-R rail complete with adult cuff [03]	M-000.09.325
GAMMA XXL LF-T desk complete with adult cuff (non-spiral insufflation tube) [04]	M-000.09.322
GAMMA XXL LF-WB for wallboard, see page 156 [05]	M-000.09.327

[04] [05]

cuff-holder for GAMMA XXL LF-T	M-000.09.141
desk stand for GAMMA XXL LF-T	M-000.09.142
adjustable wheeled stand for GAMMA XXL LF-S (height 80 – 125 cm)	M-000.09.145
universal mounting plate for GAMMA XXL LF-R, -S, -W	M-000.09.306
rail clamp for GAMMA XXL LF-R	M-000.09.307





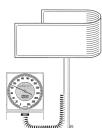
Blood-pressure cuffs Latex-free blood-pressure cuffs

 Cuffs for GAMMA G7 | G5 | GP | XXL LF sphygmomanometers.

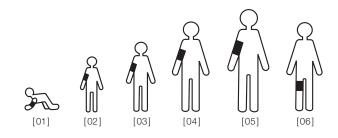
- Latex-free
- ► Fit the most widely used sphygmomanometers
- ► High-quality velcro cuffs. Physiologically tested
- Double-sewn
- Washable
- Index mark for exact positioning
- Clear indication of size and control mark for arm circumference
- Extra thick, highly flexible tube. For a long life
- Proven reliability. Absolutely airtight system



GAMMA G7 G5 GP	Single-tube cuffs (cpl.)		
	Size	Circumference cm	
infant [01]	6x28	8–13	M-000.09.700
child [02]	10x34	13–20	M-000.09.702
adult small [03]	14x53	20–29	M-000.09.704
adult [04]	14x58	29-41	M-000.09.619
adult large [05]	17x70	35–47	M-000.09.706
thigh [06]	20x86	41-59	M-000.09.615



GAMMA XXL LF	Twin-tube cuffs (cpl.)		
	Size	Circumference cm	
infant [01]	6x28	8–13	M-000.09.701
child [02]	10x34	13–20	M-000.09.703
adult small [03]	14x53	20-29	M-000.09.705
adult [04]	14x58	29-41	M-000.09.629
adult large [05]	17x70	35-47	M-000.09.631
thigh [06]	20x86	41-59	M-000.09.625



HEINE EN 200 diagnostic centre individual





[04]


[03]




[05]



[07]





Put together your individual diagnostic centre:

The EN 200 wall transformer and additional components such as the AllSpec tip dispenser and the GAMMA XXL sphygmomanometer can be combined in a modular system. You can also select the instruments you need (3.5 V XHL or LED version) individually from the HEINE range and customise your diagnostic centre to meet your individual requirements.

EN 200 diagnostic centre	
EN 200 wall transformer* [01]	X-095.12.250
EN 200-1 wall transformer* (extension unit with one handle) for use with the EN 200 wall transformer (with short USB cord) [02]	X-095.12.251
EN 200-1 wall transformer* (single unit with one handle) as single module with long USB cord and E4-USB plug-in power supply [02]	X-095.12.252
AllSpec tip dispenser, for EN 200 [03]	B-000.11.149
GAMMA XXL LF-W analogue sphygmomanometer [04]	M-000.09.323
GAMMA XXL LF-WB analogue sphygmomanometer (without cuff-holder) [05]	M-000.09.327

cuff basket for storing blood pressure cuffs [06]	M-000.09.140
wallboard for device combination EN 200 tip dispenser [07]	X-095.12.006
wallboard for device combination GAMMA XXL LF-W EN 200 tip dispenser [08]	X-095.12.007
wallboard for device combination GAMMA XXL LF-WB cuff basket EN 200 tip dispenser [09]	X-095.12.008

* without instruments

► For further information on HEINE sphygmomanometers and blood pressure cuffs, please refer to pages 100-105.